

Paul Daggett, Managing Director, Private Investment Portfolios Group

OVERVIEW

NBPE invests in private equity backed companies

KEY HIGHLIGHTS

Listing Date: 2007

Market Capitalisation: \$621.6m

Net Asset Value (NAV): \$776.6m

NAV per Share: \$15.91

Total Return 1 Year NAV / Share Price Growth: 14.8% / 17.0%

Total Return 3 Year NAV / Share Price Growth: 40.1% / 44.2%

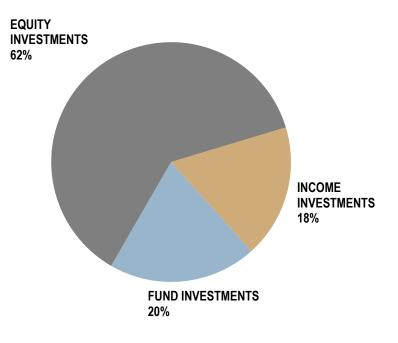
2016 Avg. Daily Trading Volume: ~60k shares per day

Current share price: \$12.74 (~17% discount)

Dividend Yield (on Share Price): 3.9%

Investors have option to reinvest dividend or to receive dividend in sterling

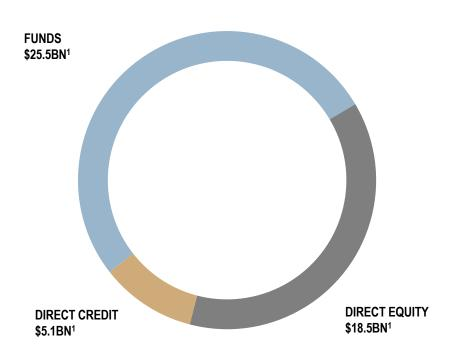
INVESTMENT TYPE BY FAIR VALUE



Note: NBPE data as of 31 December 2016. Market data as of 22 March 2016. Numbers may not sum due to rounding All performance figures assume re-investment of dividends at NAV or closing share price on the ex-dividend date and reflect cumulative returns over the relevant time periods shown and are not annualised returns. Average trading volume represents daily average across London Stock Exchange, Euronext Amsterdam and over-the-counter trading platforms.

NBPE MANAGER: NEUBERGER BERMAN

Over \$45 billion of commitments managed



KEY HIGHLIGHTS

Industry Leadership: 30 years as a private equity investor; committed approximately \$5 billion annually⁽²⁾ to private equity over the past three years

Active Fund Relationships: 400+ with over 270 funds reviewed each year

Experienced Investors: Expertise across fund investments, direct investments and yielding investments

Deep Team: Over 115 dedicated private equity investment professionals with extensive networks

Global Presence: Investment offices in New York, Dallas, Boston, London, Milan, Hong Kong and Bogota

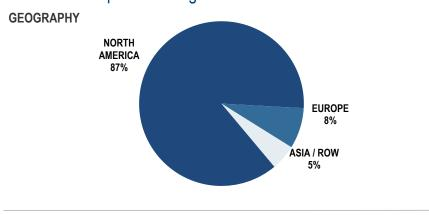
LEADING, GLOBAL PRIVATE EQUITY PLATFORM

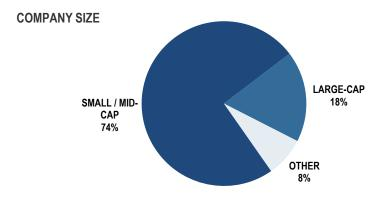
Note: Represents aggregate committed capital since inception as of January 2017, including commitments in the process of documentation.

- 1. Committed capital from inception through January 2017, including dry powder.
- 2. Average over the past three years (2014 2016).

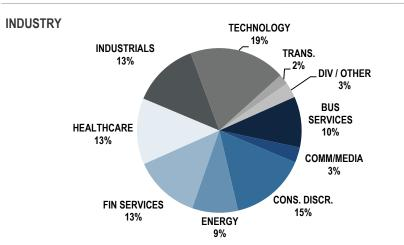
NBPE PORTFOLIO DIVERSIFICATION

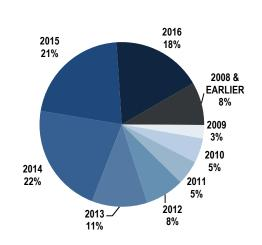
Well diversified portfolio weighted to North American investments





VINTAGE YEAR



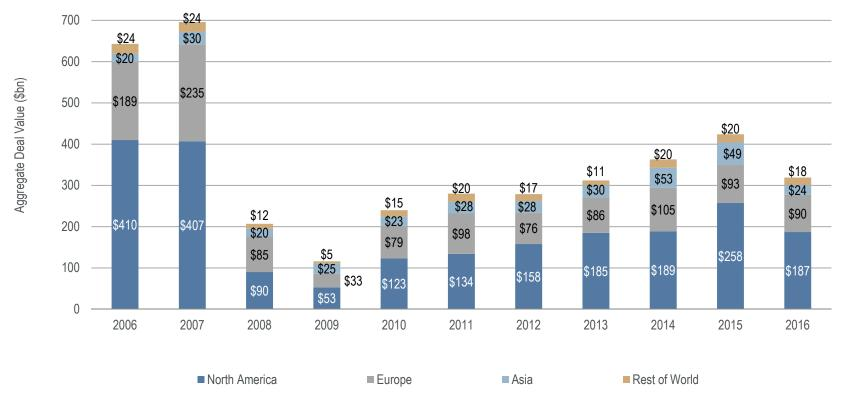


Note: as of 31 December 2016. Numbers may not sum due to rounding. Please see endnotes for information on diversification calculations. FOR PROFESSIONAL CLIENT USE ONLY

PRIVATE EQUITY-BACKED BUYOUTS

North America continues to represent the largest proportion of transaction value

AGGREGATE VALUE OF PRIVATE EQUITY-BACKED BUYOUTS BY REGION, 2006 - 2016

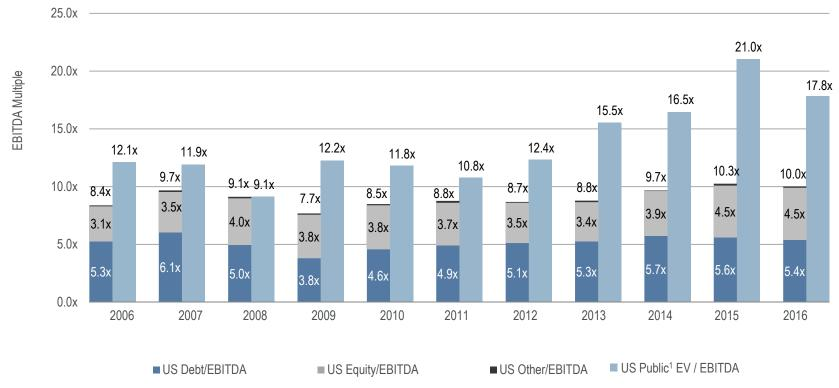


Source: 2017 Pregin Global Private Equity & Venture Capital Report.

PRIVATE EQUITY-BACKED BUYOUT PURCHASE MULTIPLES

Over the last several years, overall purchase multiples have steadily risen in the US, but remain well below public market averages

AVERAGE U.S. LBO MULTIPLES, 2006 - 2016

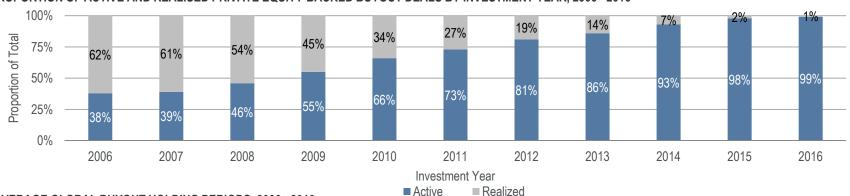


Source: S&P Leveraged Buyout Q4 2016 Quarterly Review. 1. Source: Bloomberg. Multiples based on Russell 2000.

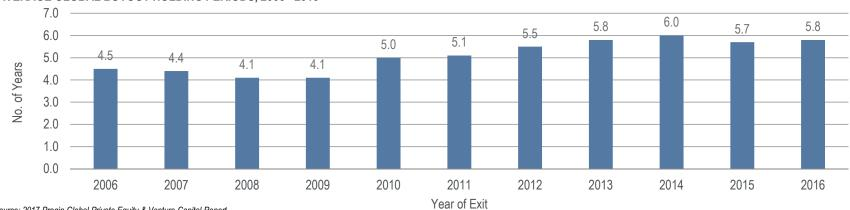
GLOBAL BUYOUT EXIT OVERVIEW

A large proportion of companies remain active in older portfolios, as average holding periods have increased

PROPORTION OF ACTIVE AND REALISED PRIVATE EQUITY-BACKED BUYOUT DEALS BY INVESTMENT YEAR, 2006 - 2016



AVERAGE GLOBAL BUYOUT HOLDING PERIODS, 2006 - 2016



Source: 2017 Pregin Global Private Equity & Venture Capital Report.

FOR PROFESSIONAL CLIENT USE ONLY

NBPE DIRECT EQUITY PORTFOLIO

NBPE has a well diversified direct equity portfolio, giving access to growing companies alongside high quality PE sponsors

NBPE DIRECT EQUITY INVESTMENTS
77 direct equity investments with \$474.9 million of fair value
DIVERSIFIED PORTFOLIO
Diversified by industry, geography, vintage year and sponsor
2016 GROWTH ¹
5% LTM Revenue growth / 7% LTM EBITDA growth
VALUATION & LEVERAGE ¹
10.3x EV / EBITDA & 4.7x Net Debt / EBITDA
2016 EXITS ²
11 Exits generating a 2.3x average gross multiple

TOP TEN INVESTMENTS			
Investment Name	<u>Vintage</u>	<u>Industry</u>	FV (\$m)
Extraction Oil & Gas (NASDAQ: XOG)	2014	Energy	\$32.7
Evans Delivery Company	2012	Bus. Serv.	21.6
Patheon (NYSE: PTHN)	2014	Healthcare	18.8
The Warranty Group	2014	Fin. Serv.	16.0
ProAmpac	2016	Packaging	15.5
Saguaro	2013	Energy	14.1
Capsugel	2011	Healthcare	13.7
Black Knight Financial Services (NYSE: BKFS)	2013	Financial Services	12.5
Financial Services Company*	2016	Fin. Serv.	12.2
Engineering Ingegneria Informatica	2016	Technology	11.6
TOP TEN INVESTMENTS			\$168.7

Note: As of 31 December 2016. *Undisclosed company.

^{1.} Portfolio company operating and valuation metrics are based on the most recently available (unaudited) financial information for each company. Where necessary, estimates were used, which include pro forma adjusted EBITDA and Revenue, annualised quarterly operating metrics and LTM periods as of 31/12/15 and 30/9/15. Data based on 43 traditional buyout companies valued based on EV/EBITDA; excludes companies based on other valuation metrics including book value, revenue multiples, discounted cash flow, latest round of financing and public share price.

^{2.} Returns are presented on a "gross" basis (i.e. they do not reflect the management fees, carried interest, transaction costs and other expenses that may be paid by investors, which may be significant and may lower returns). Returns are pro forma for Deltek, which closed in December, but cash was not received until January 2017.

NBPE DIRECT INCOME PORTFOLIO

The NBPE income portfolio is well diversified, performing well and has a reasonable average level of total leverage

NBPE INCOME INVESTMENTS

31 income investments with \$139.0 million of fair value

CASH YIELD & LEVERAGE STATISTICS

- 9.9% cash yield / 11.2% estimated yield to maturity
- 5.6x total leverage / 4.1x senior leverage
- 80% of fair value in floating rate debt
- **52%** dividend coverage from portfolio cash yield

KEY STATS

- 90% are in asset light companies
- 75% are in a market leading position²
- 66% are in companies with a >40% equity cushion
- 47% are in companies with a >25% EBITDA margin
- 100% are in performing credits with no covenant issues

TOP TEN INVESTMENTS*			
Investment Name	<u>Industry</u>	Cash Yield	FV (\$m)
Total Fleet Solutions	Bus. Serv.	10.4%	10.2
Linxens	Technology	9.2%	10.1
Funding Circle Small Business Loans	Consumer	N/A	10.0
Schumacher Group	Healthcare	9.4%	9.9
GCA Services	Bus. Serv.	10.1%	8.9
Hyland	Technology	8.1%	6.4
Flexera	Technology	•	6.1
ProAmpac	Packaging	9.6%	6.0
Central Security Group	Consumer	10.3%	5.9
Taylor Precision Products	Consumer	13.1%	5.7
TOP TEN INVESTMENTS			\$79.2

Note: As of 31 December 2016. Debt key statistics exclude credit opportunities investments, healthcare credit investments and small business loan portfolios. US PE Buyouts data from S&P Leveraged Buyout Q4 2016 Quarterly Review. *Top 10 Investments exclude credit opportunities investments.

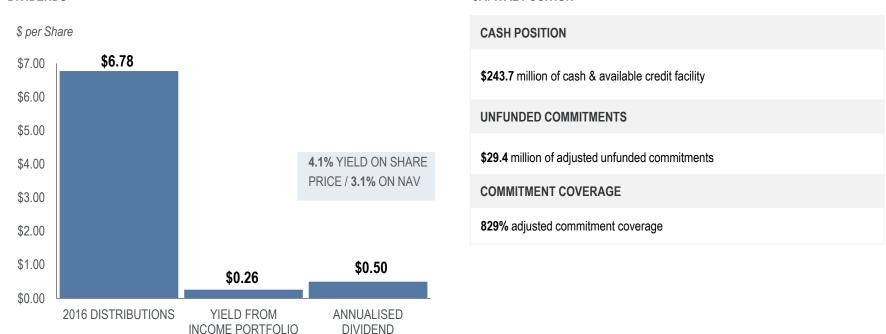
^{1.} Capital structure excludes small business loan programs and healthcare credit investments. Small business loan programs are excluded from yield calculations but are at an interest rate at least at the rate stated above.

^{2.} Companies have a leading market position in their industry or niche based on NB's due diligence.

DIVIDENDS AND CAPITAL POSITION

Dividends strongly covered by cash distributions and yield from the income portfolio



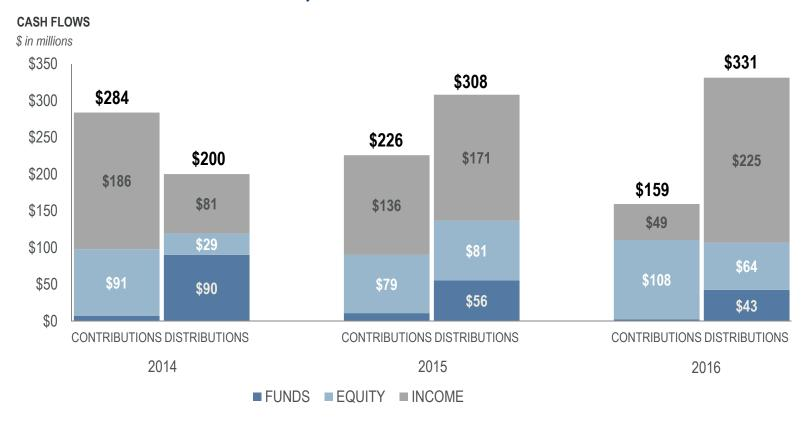


Note: See endnote #3 for important information related to the dividend. Total yield (inclusive of PIK interest) represents the return (IRR) from this reporting period to the maturity of the investment. As of 31 December 2016.

- 1. Dividend coverage is gross of fees, expenses and financing costs.
- 2. Based on the company's most recent dividend and the London Stock Exchange closing share price of \$12.74 on 22 March 2017 and the 31 December 2016 NAV of \$15.91 per share.
- 3. Unfunded commitments are adjusted by funds past their investment period and amounts which NBPE has the right to terminate if it so chooses.

PORTFOLIO INVESTMENT ACTIVITY & LIQUIDITY

Over \$830 million of distributions in the last three years



PERFORMANCE OVERVIEW BY INVESTMENT TYPE

2016 annual, three year, and five year investment performance summary

NBPE PERFORMANCE MEASURED BY GROSS IRR

INVESTMENT TYPE	31 DEC 2016 FAIR VALUE (\$M)	2016 ANNUAL	THREE YEAR	FIVE YEAR
DIRECT EQUITY INVESTMENTS	\$474.9	22.7%	23.0%	20.3%
INCOME INVESTMENTS	\$139.0	13.5%	10.4%	11.8%
FUNDS	\$153.4	8.4%	5.5%	9.4%
TOTAL PORTFOLIO	\$767.3	16.7%	13.7%	13.7%

KEY TAKEAWAYS:

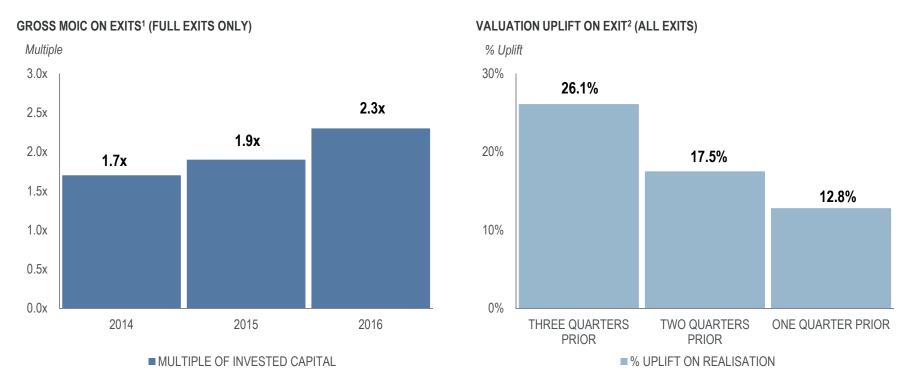
DIRECT EQUITY INVESTMENTS HAVE PERFORMED WELL ACROSS TIME PERIODS

INCOME INVESTMENTS ARE PERFORMING WELL AND HAVE PROVIDED STRONG YIELDS

FUNDS ARE NOW "TAIL-END" AND WINDING DOWN OVER TIME

DIRECT EQUITY EXITS & VALUATION UPLIFT

NBPE has seen strong exits and valuation uplift relative to carrying values



^{1.} As of 31 December 2016. Includes full exits only and includes the exit of Deltek on a pro forma basis as cash was received in January. Excludes partial exits, recapitalisations and IPOs until the stock is fully exited. Year represents the year of final exit. Exit year for public companies determined by the date of the final cash flow. Proceeds include funds that are currently in escrow, but are expected to be received. Returns are presented on a "gross" basis (i.e. they do not reflect the management fees, carried interest, transaction costs and other expenses that may be paid by investors, which may be significant and may lower returns).

NEUBERGER BERMAN

^{2.} As of 31 December 2016. Analysis includes eight IPOs, two partial exits, and sixteen full direct equity investment exits since January 2014 and includes the exit of Deltek on a pro forma basis as cash was received in January. For investment exits since January 2014 and includes the exit of Deltek on a pro forma basis as cash was received in January. For investment exits since January 2014 and includes the exit of Deltek on a pro forma basis as cash was received in January. For investment exits since January 190 lockup restrictions. Excludes Industry Loss Warranties due to investment duration. Returns are presented on a "gross" basis (i.e. they do not reflect the management fees, carried interest, transaction costs and other expenses that may be paid by investors, which may be significant and may lower returns).

NBPE FINANCIAL PERFORMANCE

Strong NAV and share price performance over the short, medium and long term

CUMULATIVE RETURNS OVER TIME

TOTAL RETURN	ONE YEAR	THREE YEAR	FIVE YEAR	SINCE INCEPTION
NET ASSET VALUE	14.8%	40.1%	65.5%	82.6%
SHARE PRICE	17.0%	44.2%	101.7%	41.2%

Note: NAV data as of 31 December 2016. NBPE share price data based on NYSE Euronext as of 31 December 2016.

All performance figures assume re-investment of dividends at NAV or closing share price on the ex-dividend date and reflect cumulative returns over the relevant time periods shown and are not annualised returns. Based on 31 December 2016 NAV of \$15.91 per share.

PROPOSED VOTING RIGHTS AND LISTING AMENDMENTS

The company today announced its intention to grant voting rights for the election of directors and to apply for admission to the premium segment of the London Stock Exchange

Change to Voting Structure

- Extension of voting rights for the election of Directors to the Class A shareholders
- Voting mechanics allow the company to fully enfranchise its Class A shareholders while addressing the company's obligations under U.S. law

Changes to Listing Arrangements

- Transition from the Specialist Fund Segment to the Premium Segment of the London Stock Exchange
- The Company's market quote on the London Stock Exchange would be redenominated into Sterling
- Eligibility for inclusion in the FTSE UK Index Series

Change to Board

Chris Sherwell would resign as director of the Company prior to Admission and be replaced with a new director

Other Changes

 Amendments to the Articles, investment policy and management arrangements to reflect the proposed alterations to the Company's voting structure and to make them suitable for a company whose shares are admitted to trading on the Premium Segment

We believe that the proposed changes will place NBPE at the forefront of good corporate governance practices and broaden the appeal of the Class A Shares, all whilst facilitating NBPE's eligibility for inclusion in the FTSE UK Index Series



APPENDIX

FOR PROFESSIONAL CLIENT USE ONLY 16

TRADING INFORMATION

Trading Symbol:	Class A Ordinary Shares: NBPE
Exchanges:	Euronext Amsterdam & London Stock Exchange
Base Currency:	USD
Bloomberg:	NBPE NA, NBPE LN
Reuters:	NBPE.AS, NBPE.L
ISIN:	GG00B1ZBD492
COMMON:	030991001

Trading Symbol:	2017 ZDPs / 2022 ZDPs: NBPZ / NBPP
Exchanges:	London Stock Exchange & The International Stock Exchange
Base Currency:	GBP
Bloomberg:	NBPEGBP LN / NBPP:LN
Reuters:	NBPEO.L
ISIN:	GG00B4ZXGJ22 / GG00BD0FRW63
SEDOL:	B4ZXGJ2 / BD0FRW6
Gross Redemption Yield at Issuance:	7.30% / 4.0%
Share Life:	31 May 2017 / 30 September 2022
Final Capital Entitlement:	169.73p / 126.74p

CONTACT INFORMATION

Registered Office:	NB Private Equity Partners Limited P.O. Box 225 Heritage Hall, Le Marchant Street St. Peter Port, Guernsey GY1 4HY Channel Islands Tel: +44.(0).1481.716.000
Investment Manager:	NB Alternatives Advisers LLC 325 N. Saint Paul Street Suite 4900 Dallas, TX 75201 United States of America
Investor Relations:	Web: www.nbprivateequitypartners.com Email: IR_NBPE@nb.com Tel: +1.214.647.9593
Media Relations:	Neustria Partners Nick Henderson Tel: +44.20.3021.2583

Corporate Brokers:	Stifel Nicolaus Neil Winward Tel: +44.20.7710.7600
	Jefferies International Limited Gary Gould/Stuart Klein Tel: +44.20.7029.8766
Research Analysts:	Stifel Nicolaus- Iain Scouller Email: iain.scouller@stifel.com
	Jefferies – Mark Ambrose, CFA Email: mambrose@jefferies.com
	J.P. Morgan Cazenove – Christopher Brown Email: christopher.brown@jpmorgan.com
	Canaccord Genuity – Alan Brierley Email: abrierley@canaccordgenuity.com
	Fidante – Tom Skinner Email: tskinner@fidante.com
	Liberum Capital – Coner Finn Email: coner.finn@liberumcapital.com
	Numis – Charles Cade & Sarah Lewandowski Email: c.cade@numis.com
	Winterflood – Simon Elliott Email: simon.elliott@wins.co.uk

ENDNOTES

- 1. The diversification analysis by geography, industry and vintage is based on the fair value of underlying fund investments and direct/co-investments; the diversification analysis for company size is based on the fair value of the underlying direct/co-investments and the fair value of funds with a focus on the company size described. Determinations regarding geography, industry, vintage and company size represent the Investment Manager's estimates. Accordingly, the actual diversification of our investment portfolio and the diversification of our investment portfolio on an ongoing basis may vary from the foregoing information. For the NB Alternatives Direct Co-investment Program and the NB Healthcare Credit Investment Program commitments, total exposure only reflects the funded investments to date. Unfunded amounts and unfunded percentages within each of these programs are excluded from the analysis, as capital deployment is opportunistic and cannot be accurately forecast at this time.
- 2. Guidance regarding NBPE's future portfolio and performance is a target only and not a profit forecast. There can be no assurance that this target will be met or that the Company will make any future distributions whatsoever. Any such changes will be notified to shareholders through a regulatory information service. NBPE's Board of Directors will continue to evaluate the Company's financial position, annual dividend target and the timing of future dividends. Future dividend payments will be announced by NBPE after the Board of Directors have completed such evaluation.
- 3. Yield to maturities represent the return (IRR) from this reporting period to maturity of the investment. Includes a portfolio of small business loans at an interest rate at least at the rate stated above but not included in the yield calculations. The Taylor Precision Products debt notes currently pay 13% cash, but issuer has the option to pay 11% and 2% PIK.
- 4. Actual unfunded commitments are \$260.9 million at 31 December 2016, corresponding to actual over commitment of \$17.2 million and an actual commitment coverage ratio of 93.4%. Unfunded adjustments include removing unfunded commitments to funds past their investment period (although some amount may be called for future follow-ons or expenses), and amounts which can be terminated by NBPE if it so chooses.

FOR PROFESSIONAL CLIENT USE ONLY NEUBERGER BERMAN 19

LEGAL DISCLAIMER

THE CONTENTS OF THIS DOCUMENT AND THE PRESENTATION ARE STRICTLY CONFIDENTIAL AND MAY NOT BE COPIED, DISTRIBUTED, PUBLISHED OR REPRODUCED IN WHOLE OR IN PART, OR DISCLOSED OR DISTRIBUTED BY RECIPIENTS TO ANY OTHER PERSON. ANY RECIPIENT OF THIS DOCUMENT AGREES TO KEEP PERMANENTLY CONFIDENTIAL ALL INFORMATION HEREIN NOT ALREADY IN THE PUBLIC DOMAIN.

This document and the presentation are not for release, publication or distribution (directly or indirectly) in or into the United States, Canada, Australia or Japan or to any "US person" as defined in Regulation S under the United States Securities Act of 1933, as amended (the "Securities Act") or into any other jurisdiction where applicable laws prohibit its release, distribution or publication. It does not constitute an offer of securities for sale anywhere in the world, including in or into the United States, Canada, Australia or Japan. No recipient may distribute, or make available, this document or the presentation (directly or indirectly) to any other person. Recipients of this document and the presentation should inform themselves about and observe any applicable legal requirements in their jurisdictions. In particular, the distribution of this document and the presentation may in certain jurisdictions be restricted by law. Accordingly, recipients represent that they are able to receive this document and relating presentation without contravention of any applicable legal or regulatory restrictions in the jurisdiction in which they reside or conduct business.

This document and the presentation have been prepared by NB Private Equity Partners Limited ("NBPE") and NB Alternatives Advisers LLC (the "Investment Manager"). No member of the Neuberger Berman Group nor any of their respective directors, officers, employees, advisors, representatives, or other agents makes or has been authorised to make any representation or warranties (express or implied) in relation to NBPE or as to the truth, accuracy or completeness of this document or the presentation, or any other written or oral statement provided. In particular, no representation or warranty is given as to the achievement or reasonableness of, and no reliance should be placed on any projections, targets, estimates or forecasts contained in this document or the presentation and nothing in this document or the presentation is or should be relied on as a promise or representation as to the future. The name "Neuberger Berman" is used interchangeably throughout these materials for a number of entities that are part of, or are associated with, the Neuberger Berman Group and when used in this notice includes all such entities.

This document does not constitute a prospectus or offering memorandum or an offer in respect of any securities and is not intended to provide the basis for any decision in respect of NBPE or other evaluation of any securities of NBPE or any other entity and should not be considered as a recommendation that any investor should subscribe for or purchase any such securities. Neither the issue of this document nor the presentation nor any part of their contents constitutes an offer to sell or invitation to purchase any securities of NBPE or any other entity or any persons holding securities of NBPE and no information set out in this document or the presentation or referred to in other written or oral information is intended to form the basis of any contract of sale, investment decision or any decision to purchase any securities referred to in it.

The information contained in this document is given at the date of its publication (unless otherwise marked) and is subject to updating, revision and amendment. No reliance may be placed for any purpose whatsoever on the information of opinions contained in this document or on its completeness, accuracy or fairness. The contents of this document have not been approved by any competent regulatory or supervisory authority.

This document, any presentation made in conjunction with this document and any accompanying materials (the "Information Materials") are made available for information purposes only. The Information Materials, which are not a prospectus or listing particulars or an admission document, do not contain any representations, do not constitute or form part of any offer or invitation to sell or transfer, or to underwrite, subscribe for or acquire, any shares or other securities, and do not constitute or form any part of any solicitation of any such offer or invitation, nor shall they are or any part of them or the fact of their distribution form the basis of or be relied upon in connection with any contract therefore, and do not constitute a recommendation regarding the securities of NBPE.

Neither NBPE nor Neuberger Berman gives any undertaking to provide the recipient with access to any additional information, or to update this document, the presentation or any additional information, or to correct any inaccuracies in it which may become apparent and the distribution of this document and the presentation shall not be deemed to be any form of commitment on the part of NBPE, the Investment Manager or Neuberger Berman to proceed with any transaction.

FOR PROFESSIONAL CLIENT USE ONLY 20

LEGAL DISCLAIMER

THE PROMOTION OF NBPE AND THE DISTRIBUTION OF THIS DOCUMENT AND THE PRESENTATION IN THE UNITED KINGDOM IS RESTRICTED BY LAW. ACCORDINGLY, THIS COMMUNICATION IS DIRECTED ONLY AT (I) PERSONS OUTSIDE THE UNITED KINGDOM TO WHOM IT IS LAWFUL TO COMMUNICATE TO, OR (II) PERSONS HAVING PROFESSIONAL EXPERIENCE IN MATTERS RELATING TO INVESTMENTS WHO FALL WITHIN THE DEFINITION OF "INVESTMENT PROFESSIONALS" IN ARTICLE 19(5) OF THE FINANCIAL SERVICES AND MARKETS ACT 2000 (FINANCIAL PROMOTION) ORDER 2005 (AS AMENDED), OR (III) HIGH NET WORTH COMPANIES, UNINCORPORATED ASSOCIATIONS AND PARTNERSHIPS AND TRUSTESS OF HIGH VALUE TRUSTS AS DESCRIBED IN ARTICLE 49(2) OF THE FINANCIAL SERVICES AND MARKETS ACT 2000 (FINANCIAL PROMOTION) ORDER 2005 (AS AMENDED); PROVIDED THAT IN THE CASE OF PERSONS FALLING INTO CATEGORIES (II) OR (III), THE COMMUNICATION IS ONLY DIRECTED AT PERSONS WHO ARE ALSO "QUALIFIED INVESTORS" AS DEFINED IN SECTION 86 OF THE FINANCIAL SERVICES AND MARKETS ACT 2000 (EACH A "RELEVANT PERSON"). ANY INVESTMENT OR INVESTMENT ACTIVITY TO WHICH THIS COMMUNICATION RELATES IS AVAILABLE ONLY TO AND WILL BE ENGAGED IN ONLY WITH SUCH RELEVANT PERSONS. PERSONS WITHIN THE UNITED KINGDOM WHO RECEIVE THIS COMMUNICATION (OTHER THAN PERSONS FALLING WITHIN (II) AND (III) ABOVE) SHOULD NOT RELY ON OR ACT UPON THIS COMMUNICATION. YOU REPRESENT AND AGREE THAT YOU ARE A RELEVANT PERSON.

NBPE HAS NOT BEEN, AND HAS NO INTENTION TO BE, REGISTERED UNDER THE U.S. INVESTMENT COMPANY ACT OF 1940, AS AMENDED (THE "INVESTMENT COMPANY ACT") AND INVESTORS WILL NOT BE ENTITLED TO THE BENEFITS OF THAT ACT. THE SECURITIES DESCRIBED IN THIS DOCUMENT HAVE NOT BEEN AND WILL NOT BE REGISTERED UNDER THE SECURITIES ACT. CONSEQUENTLY, SUCH SECURITIES MAY NOT BE OFFERED OR SOLD IN THE UNITED STATES OR TO U.S. PERSONS (AS SUCH TERM IS DEFINED IN REGULATION S UNDER THE SECURITIES ACT) UNLESS SUCH SECURITIES ARE REGISTERED UNDER THE SECURITIES ACT OR AN EXEMPTION FROM THE REGISTRATION REQUIREMENT OF THE SECURITIES ACT IS AVAILABLE. NO PUBLIC OFFERING OF THE SECURITIES IS BEING MADE IN THE UNITED STATES.

PROSPECTIVE INVESTORS SHOULD TAKE NOTE THAT ANY SECURITIES MAY NOT BE ACQUIRED BY INVESTORS USING ASSETS OF ANY RETIREMENT PLAN OR PENSION PLAN THAT IS SUBJECT TO PART 4 OF SUBTITLE B OF TITLE I OF THE UNITED STATES EMPLOYEE RETIREMENT INCOME SECURITY ACT OF 1974, AS AMENDED ("ERISA") OR SECTION 4975 OF THE UNITED STATES INTERNAL REVENUE CODE OF 1986, AS AMENDED (THE "CODE"), ENTITIES WHOSE UNDERSTS ARE CONSIDERED TO INCLUDE "PLAN ASSETS" OF ANY SUCH RETIREMENT PLAN OR PENSION PLAN, OR ANY GOVERNMENTAL PLAN, CHURCH PLAN, NON-U.S. PLAN OR OTHER INVESTOR SUBJECT TO ANY STATE, LOCAL, NON-U.S. OR OTHER LAWS OR REGULATIONS SIMILAR TO TITLE I OR ERISA OR SECTION 4975 OF THE CODE OR THAT WOULD HAVE THE EFFECT OF THE REGULATIONS ISSUED BY THE UNITED STATES DEPARTMENT OF LABOR SET FORTH AT 29 CFR SECTION 2510.3-101. AS MODIFIED BY SECTION 3(42) OF ERISA.

THE MERITS OR SUITABILITY OF ANY SECURITIES MUST BE INDEPENDENTLY DETERMINED BY THE RECIPIENT ON THE BASIS OF ITS OWN INVESTIGATION AND EVALUATION OF NBPE, THE INVESTMENT MANAGER, AND NEUBERGER BERMAN. ANY SUCH DETERMINATION SHOULD INVOLVE, AMONG OTHER THINGS, AN ASSESSMENT OF THE LEGAL, TAX, ACCOUNTING, REGULATORY, FINANCIAL, CREDIT AND OTHER RELATED ASPECTS OF THE SECURITIES. RECIPIENTS OF THIS DOCUMENT AND THE PRESENTATION ARE RECOMMENDED TO SEEK THEIR OWN INDEPENDENT LEGAL, TAX, FINANCIAL AND OTHER ADVICE AND SHOULD RELY SOLELY ON THEIR OWN JUDGMENT, REVIEW AND ANALYSIS IN EVALUATING NBPE, THE INVESTMENT MANAGER, AND NEUBERGER BERMAN, AND THEIR BUSINESS AND AFFAIRS.

THIS DOCUMENT AND THE PRESENTATION MAY CONTAIN CERTAIN FORWARD-LOOKING STATEMENTS. FORWARD-LOOKING STATEMENTS RELATE TO EXPECTATIONS, BELIEFS, PROJECTIONS, FUTURE PLANS AND STRATEGIES, ANTICIPATED EVENTS OR TRENDS AND SIMILAR EXPRESSIONS CONCERNING MATTERS THAT ARE NOT HISTORICAL FACTS. IN SOME CASES, FORWARD-LOOKING STATEMENTS CAN BE INDENTIFIED BY TERMS SUCH AS "ANTICIPATE", BELIEVE", "COULD", "ESTIMATE", "EXPECT", "INTEND", "MAY", "PLAN", "POTENTIAL", "SHOULD", "WILL", AND "WOULD", OR THE NEGATIVE OF THOSE TERMS OR OTHER COMPARABLE TERMINOLOGY. THE FORWARD-LOOKING STATEMENTS ARE BASED ON NBPE'S AND/OR NEUBERGER BERMAN'S BELIEFS, ASSUMPTIONS AND EXPECTATIONS OF FUTURE PERFORMANCE AND MARKET DEVELOPMENTS, TAKING INTO ACCOUNT ALL INFORMATION CURRENTLY AVAILABLE. THESE BELIEFS, ASSUMPTIONS, AND EXPECTATIONS CAN CHANGE AS A RESULT OF MANY POSSIBLE EVENTS OR FACTORS, NOT ALL OF WHICH ARE KNOWN OR ARE WITHIN NBPE'S OR NEUBERGE BERMAN'S CONTROL. IF A CHANGE OCCURS, NBPE'S BUSINESS, FINANCIAL CONDITION, LIQUIDITY AND RESULTS OF OPERATIONS MAY VARY MATERIALLY FROM THOSE EXPRESSED IN FORWARD-LOOKING STATEMENTS. SOME OF THE FACTORS THAT COULD CAUSE ACTUAL RESULTS TO VARY FROM THOSE EXPRESSED IN FORWARD-LOOKING STATEMENTS, INCLUDE, BUT ARE NOT LIMITED TO: THE FACTORS DESCRIBED IN THIS DOCUMENT AND THE PRESENTATION; THE RATE AT WHICH NBPE DEPLOYS ITS CAPITAL IN INVESTMENTS AND ACHIEVES EXPECTED RATES OF RETURN; NBPE'S AND THE INVESTMENT MANAGER'S ABILITY TO EXECUTE NBPE'S INVESTMENT STRATEGY, INCLUDING THROUGH THE IDENTIFICATION OF A SUFFICIENT NUMBER OF APPROPRIATE INVESTMENTS; THE CONTINUATION OF THE INVESTMENT MANAGER AS MANAGER OF NBPE'S INVESTMENTS, THE CONTINUED AFFILIATION WITH NEUBERGER BERMAN OF ITS KEY INVESTMENTS, THE CONTINUED AND LIQUIDITY; CHANGES IN THE VALUES OF OR RETURNS ON INVESTMENTS THAT THE NBPE MAKES; CHANGES IN FINANCIAL CONDITIONS: AND THE GENERAL FOR INDUSTRY. GENERAL ECONOMIC OR POLITICAL CONDITIONS: AND THE GENERAL VOLATILITY OF THE CAPITAL MARKETS AND THE MARKET PRICE OF NBPE'S SHARES.

BY THEIR NATURE, FORWARD-LOOKING STATEMENTS INVOLVE KNOWN AND UNKNOWN RISKS AND UNCERTAINTIES BECAUSE THEY RELATE TO EVENTS, AND DEPEND ON CIRCUMSTANCES THAT MAY OR MAY NOT OCCUR IN THE FUTURE. FORWARD-LOOKING STATEMENTS ARE ONLY MADE AS AT THE DATE OF THIS DOCUMENT AND THE PRESENTATION, AND NEITHER NBPE NOR THE INVESTMENT MANAGER ASSUMES ANY OBLIGATION TO UPDATE FORWARD-LOOKING STATEMENTS SET FORTH IN THIS DOCUMENT WHETHER AS A RESULT OF NEW INFORMATION, FUTURE EVENTS, OR OTHER WISE ANY OF THE REPURBLE REGULATION. IN LIGHT OF THESE RISKS, UNCERTAINTIES, AND ASSUMPTIONS, THE EVENTS DESCRIBED BY ANY SUCH FORWARD-LOOKING STATEMENTS BY THESE CAUTIONARY FACTORS. PLEASE KEEP THIS CAUTIONARY NOTE IN MIND WHILE READING THIS DOCUMENT.

LEGAL DISCLAIMER

BY ACCEPTING AND READING THIS DOCUMENT AND/OR ATTENDING THE PRESENTATION TO WHICH THIS DOCUMENT RELATES YOU WILL BE DEEMED TO HAVE REPRESENTED, WARRANTED AND UNDERTAKEN FOR THE BENEFIT OF NBPE, THE INVESTMENT MANAGER, NEUBERGER BERMAN AND OTHERS THAT (A) YOU ARE OUTSIDE OF THE UNITED STATES AND ARE AN "INVESTMENT PROFESSIONAL" (AS DEFINED ABOVE), (B) YOU HAVE READ AND AGREE TO COMPLY WITH THE CONTENTS OF THIS NOTICE, YOU WILL KEEP THE INFORMATION IN THIS DOCUMENT AND DELIVERED DURING ANY PRESENTATION OR CONTAINTED IN ANY ACCOMPANYING DOCUMENT AND ALL INFORMATION ABOUT NEUBERGER BERMAN CONFIDENTIAL, AND WILL NOT REPRODUCE OR DISTRIBUTE, IN WHOLE OR IN PART, (DIRECTLY) OR INDIRECTLY) ANY SUCH INFORMATION, UNTIL SUCH INFORMATION HAS BEEN MADE PUBLICLY AVAILABLE AND TAKE ALL REASONABLE STEPS TO PRESERVE SUCH CONFIDENTIALITY, AND (C) YOU ARE PERMITTED, IN ACCORDANCE WITH APPLICABLE LAWS, TO RECEIVE SUCH INFORMATION.

NBPE IS ESTABLISHED AS A CLOSED-END INVESTMENT COMPANY IN GUERNSEY AND THE COMPANY IS SUBJECT TO THE NETHERLANDS FINANCIAL SUPERVISION ACT (WET OP HET FINANCIEL TOEZICHT, "WFT"), AS A LISTED ENTITY (UITGEVENDE INSTELLING) AS DEFINED IN SECTION 1:1 OF THE WFT. ALL INVESTMENTS ARE SUBJECT TO RISK. PAST PERFORMANCE IS NO GUARANTEE OF FUTURE RETURNS. PROSPECTIVE INVESTORS ARE ADVISED TO SEEK EXPERT LEGAL, FINANCIAL, TAX AND OTHER PROFESSIONAL ADVICE BEFORE MAKING ANY INVESTMENT DECISION. THE VALUE OF INVESTMENTS MAY FLUCTUATE. RESULTS ACHIEVED IN THE PAST ARE NO GUARANTEE OF FUTURE RESULTS.

THIS DOCUMENT IS ISSUED BY NBPE WHOSE REGISTERED ADDRESS IS AT HERITAGE HALL, PO BOX 225, LE MARCHANT STREET, ST. PETER PORT, GUERNSEY GY1 4HY. NB ALTERNATIVES ADVISERS LLC IS A REGISTERED INVESTMENT ADVISER IN THE UNITED STATES. NEUBERGER BERMAN IS A REGISTERED TRADEMARK. ALL RIGHTS RESERVED. ©2017 NB ALTERNATIVES ADVISERS LLC.